Ebook Code REAU6023



By Michael Barton

Contents

Curriculum Links
Section 1:
Games for Years 1 and 2
Teacher Notes
Moonlight, Starlight
Black Peter
What's the Time, Mr Wolf?
Keep the Basket Full
Hidden Ball
The Sea and Her Children
Bogey Ball
Frog in the Middle
Spider and the Flies
Three Jolly Fishermen
Flowers in the Wind
Mrs Bond and her Ducks
Magic Ring
Hey Diddle Diddle
Mother Hubbard
Charlie Over the Water
Giant's Treasure
Wild Horses
Shell Gatherers
Ball Bounce Race
The Witch
The Danger Signal
Big A, Little A
Soldiers and Brigands
Grandmother's Steps
Guess the Numbers
Fox and Chicks
Mr Crocodile
Trains
Tom Tiddler's Ground
Mother Bird
Cat and the Rat
Aeroplane Game
A Hunting We Will Go
Old Joe
Fox and Geese
Are You There, Mr Bear?
Daddy-long-legs
Old Mother Witch
Going to School
Miaow Miaow Kitty
Drop the Handkerchief
Wolf and the Sheep
Big Lion
Fish in the Net
Pied Piper
The Queen
Rain
Three Blind Mice
Cat and the Mouse
Hunt the Ball
Oranges and Lemons
The Clock
THE CIOCK

Continue De	
Section 2: Games for Years 3 and 4	
Teacher Notes	20
Two Dogs and a Bone	20
Centre Base	21
Like Numbers Run	21
Crocodile Dodge Ball	22
Ten Trips	22
Circle Dodge Ball	22
Flag Race	23
Leader Ball	23
Through the Hoop Relay	23
Wheel Relay	24
Take and Put Relay	24
Run Under and Throw Back Relay	24
Fielding Race	25
Bouncing Relay	25
Fielding Relay	25
Zigzag Passing Race	26
Hidden Ball	26
Forward Roll Relay	2
Under Rope and Rabbit Hop Over	27
Jump the Stick Relay	27
Rope Relay	27
Hoop Relay	28
Tunnel Ball	8
Weaving Tunnel	
Tunnel and Strado	28
Overhead Cide Date	29
Side Pass	29
Scrace Ball Tand	29 29
Tand Crusts a Crus	29 30
Linese Wa	30
Fire Mountain	30
The Chase	31
tch Your Partner's Tail	31
ght Train Tag	31
Crow Hopping Team Race	31
Do This, Do That	32
Relay Race	32
Hopping Relay	32
Snake Race	32
Chain Tag	33
French Tag	33
Cartwheel Relay	33
Scoring Runs	33
Hand Tapping Relay	34
Streets and Lanes	34
Attention Run	34
Over the Legs Relay	34
Arch Relay	35
In and Out of Files	35
Fruit Salad	35
Sprint Start Relay	35
Touch Hands and Run	36 26
Engine Race Square Relay	36 36
Team Hopping Race	30 36
real in hopping hace	50

	Section 3:	
	Games for Years 5,6 and 7	•••
	Teacher Notes Tunnel and Overhead Pass	38 39
	Alternate Tunnel and Overhead	29
	Relay	39
	Corner Spry	39
	Exchange Ball Relay	39
	Three Court Dodge Ball	40
	Tower Ball North, South, East, West	40 40
	Circle Gap	40
	Composite Passing Race	41
	Pass Over Relay	41
	Passing Versus Sprinting Goal Shooting Versus Zigzag	41
	Passing	41
	Obstacle Races	42
	Alternative Tunnel Ball and	
	Side Passing	42
	,Diagonal Running Kicking Relay	42 42
	bbling Relay	42 43
	otatoRace	43
K	Wapering Ball	43
	Since Stride Ball	43
	Cing Corner Spry	44
7	Circle Pass Out Circular Pillar Ball	44 44
	Pass and Roll	45
	Rugby Touch Football	45
	Dodge Ball Rounders	45
	Three Pass Rounders	46
	Overhead Pass Rounders Tunnel Ball Rounders	46 46
	Goal Shooting Rounders	46
	Football Rounders (a)	47
	Football Rounders (b)	47
	Spot Ball	47
	Post Ball Four Court Post Ball	48 48
	Bombardment	40 49
	Four Square	49
	Team Hand Ball	49
	Hand Polo	50
	Hands Off Volke Ball	51 51
	Goal Shooting Relay	51
	Leapfrog Relay	52
	Through the Legs Race	52
	Through the Legs and Leapfrog	
	Race City Gates	52 52
	Progressive Standing Broad Jump	52
	Hop and Sprint Relay	53
	The Dodger	53
	Donkey Relay Race	53
	Section 4:	
	Games for Years 3-7	
	Teacher Notes	54
	Tunnel Ball	55
	Short Tunnel Ball	56
	Tunnel and Zigzag Pass	57
	Running Tunnel Ball File Gap Pass	57 58
	Captain Ball (Corner Spry)	59
	Leader Ball	60
	Passball	61
	Clock Ball	61



Section I: Games for Years I and 2

Teacher Notes

This section details fifty-three basic skill games which require little or no equipment and only the simplest organization, for children in Years 1 and 2. The games provide vigorous activity, essential for the development of physical fitness, interpersonal skills, and for the practice of fundamental movement skills for everyday life. The abilities, interests and needs of the children should be taken into account when selecting these games.

Key Points

Before you commence playing any of the games in Section 1 please advice children of the following:

- Look when you are running.
- A light tap is all that is necessary to tag or cather come of a
- When playing a game, everyone should
- Boundaries should be observed.
- Have fun and enjoy all of the activity
- **Note:** 'Home' refers to a marked line or the play area.

For Game ten, the children need to kno the rhyme, 'Three Jolly Fishels, ter

There were three jolly anermen Fisher, fisher, MEN, N Fisher, fisher, MEN, MEN, MEN There were three jolly fis len. The first one's name was Abraham, The first one's name was Abraham, Abra, Abra; ham ham, ham, (repeat line). The second one's name was I-I-saac, The second one's name was I-I-saac, I-I, I-I- zik, zik, zik, (repeat line) The third one's name was Ja-a-cob. The third one's name was Ja-a-cob, Ja-a, Ja-a; cub, cub, cub, (repeat line) They all went down to Jericho, They all went down to Jericho, Jer-i, Jer-i; cho, cho, cho, (repeat line) They should have gone to Amsterdam, They should have gone to Amsterdam, Amster, Amster, Shh! Shh! Shh! (repeat line).

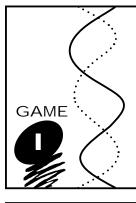
For Game fourteen, the children need to know the rhyme, 'Hey Diddle Diddle':

Hey diddle diddle The cat and the fiddle The cow jumped over the moon. The little dog laughed to see such a sight And the dish ran away with the spoon.

For Game fourty-nine, the children need to know the rhyme, 'Three Blind Mice':


Three blind mice, three blind mice, See how they run, see how they run, They all ran after the farmer's wife, Who cut off their tails with a carving knife, Did you ever see such a thing in your life, As three blind mice?





Moonlight, Starlight

One child is bogey. He/she lays asleep on the ground away from the other children. The other children softly chant, "Moonlight, starlight, bogey won't come out tonight" and either skip or creep up to the place where bogey hides asleep. When bogey awakes, they race home with bogey chasing them. Those caught then assist bogey.



Black Peter

One child is Black Peter. The other children are in free formation with Black Peter in front of them. Black Peter asks the class, "Who's afraid of Black Peter?" The children answer, "Not I." Then Black Peter cries, "Yes, you are!" and the children all run home with Black Peter chasing the class. Those caught assist Black Peter.

What's the Time Mr

GAME W 3 W

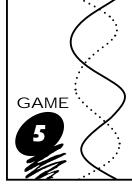
Teacher or a child is Wr we will Wr Wolf is followed by the class repeatedly asking it is pruse What's the time, Mr Wolf?" Mr Wolf gives varies at we such as, "9 o'clock, 11 o'clock", but when Mr Wolf suck, where time", all the children race home with Mr Wolf chast withem. Those caught assist Mr Wolf.



Keep the Basket Full

The teacher scatters balls from a basket across the playground whilst children retrieve them to keep the basket full.





Hidden Ball

Children are in free formation behind one player (Player A). Player A tosses the ball over his/her head, counts to ten and then turns round to face the children and attempts to guess who has the hidden ball. If he/she is successful, he/she has another throw. If he/she is unsuccessful, his/her place is taken by the player who has possession of the ball.



Section 3: Games for Years 5,6 and 7

Teacher Notes

This section details fifty-one simple skill games for children in Years 5, 6 and 7. There are forty-two games which require some equipment and eight games which require no equipment at all. All activities need only the simplest organization and provide vigorous activity; essential for the development of physical fitness, interpersonal skills, and for the practice of undemental movement skills for everyday life. The abilities, in the same needs of the children should be taken into account the selecting these games.

Key Points

Before you commence playing the games in Section 3, please advice children of the fall where

- Look when you are runn
- A light tap is all that he sessary to tag someone.
- When place, a game, everyone should be involved, especial (the physical step).
- Boundaries should be observed.
- Have fun and enjoy all of the activities.

Note:

Shuttle formation: a team splits into two halves, with one half at one end of the playing area and the other half at the other end of the playing area.



Equipment 🕨

Basketball for each team.

Tunnel and Overhead Pass

Teams are in files with their feet apart. The leader from each team, tunnels the ball through to the end player, and the whole team turns about to face the opposite direction. The ball is passed back overhead to the leader and the whole procedure can be repeated as many times as desired.



Alternate Tunnel and Overhead Relay

Equipment > Basketball for each team.

.....

Inflated ball for each team.

Teams are in files behind their leader. The ball is tunne to the end player who runs to the top of the file and commences to pass overhead. The game is communed b alternate tunnelling and overhead passing.

Corner Spry

Team members stand side a side in file formation facing their leader who stands eight mores in front of them. The leader passes the ball to take the position of the leader who runs to the head of the line. This procedure is repeated until each player in the team has had a turn as the leader and all the players have returned to their original positions.

Exchange Ball Relay

Equipment >

Equipment >

Two small balls.

The teams stand in shuttle formation with a line drawn midway between the two halves of the teams. The teams (in file) run to meet each other at the line. As they run, the two front players exchange balls on the way in and pass the ball to the next player in the file as they run back.

Variations:

(a) Use a bounce pass to exchange.(b) Cross to the other half of the team after exchanging.(c) Players must make their exchange pass through a hoop.

